

AMP TOP BOX



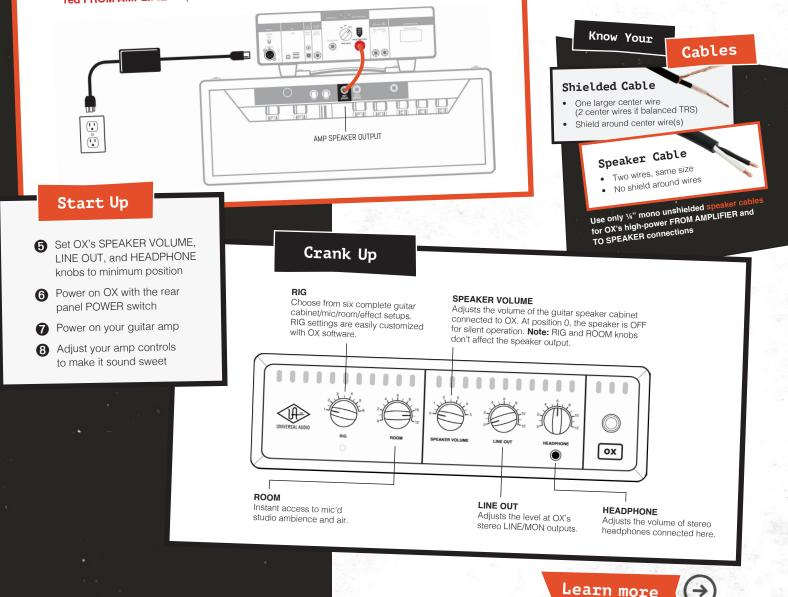
Quick Start Guide

Set Up

- **1** Important: Power off your tube amp before connecting or disconnecting speaker cables
- 2 Connect OX's included power supply
- 3 Set OX's rear panel IMPEDANCE knob to match your amp's output impedance
- Connect a ¹/₄" speaker cable between your amp's speaker output and OX's red FROM AMPLIFIER input on the rear panel. (See reverse side for OX output connections.)

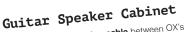
CAUTION! TO AVOID GEAR MELTDOWN:

- DON'T operate any tube amp without an output load (such as OX or a speaker)
- DON'T use OX with amps exceeding 150 Watts output
- DON'T expose OX to moisture or liquids (no frosty beverages on top!)
- DON'T cover OX's air vents





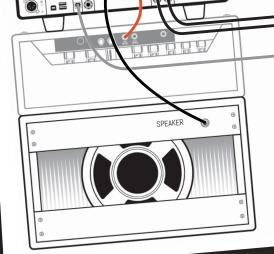
Output Connections



- Connect a ¼" speaker cable between OX's rear panel TO SPEAKER jack and guitar speaker cabinet
- The connected speaker should match OX's rear panel IMPEDANCE knob setting

Line / Monitor Outputs

- Connect OX's rear panel LINE / MON OUT jacks to the line-level inputs of a stereo monitor system or other audio gear
- Use shielded ¼" balanced TRS or unbalanced TS line / instrument cables (not speaker cables)



1 INF

DIGITAL

111111111111

00000

Headphones Connect stereo headphones to the ¼" jack on OX's front panel

S/PDIF Digital Outputs

- Connect OX's rear panel S/PDIF digital output(s) to the digital input(s) of a computer audio interface or other digital audio gear
- The Optical TOSLINK and coaxial RCA outputs can be
- Digital output levels can be adjusted using OX software used at the same time

Tweak and Save Your Rigs with FREE OX Software

OX includes free software for Mac/Windows and iPad. With OX software, RIG presets can be wirelessly edited and stored with OX's built-in Wi-Fi network.

Each RIG preset contains a complete album-quality guitar tone including emulated speaker cabinets, speaker mics, ambient room mics, and up to four simultaneous effects.

Full software documentation is available in the OX manual at help.uaudio.com.





GET OX SOFTWARE:

- Mac/Windows app: From your computer, visit www.uaudi
- iPad: From your iPad, visit the Apple iOS App Store

COMPLETE **OX INFORMATION:**

- Product details: www.uaudio.com/ox
- Docs and tech support: help.uaudio.com

